



Comprehensive Plan Steering Committee Jefferson County Comprehensive Plan and Agricultural Preservation and Land Use Plan

Thursday, November 14, 2019

Jefferson County Courthouse 311 S. Center Avenue, Rooms 202 and 203 Jefferson, WI

9:00 am or 1:00 pm

- 1. Introductions Favorite winter activity?
- 2. Approval of the April 10, 2019 and October 1, 2019 Meeting Minutes
- 3. Early Public Engagement Summary
- 4. Focus Area Discussion
- 5. Goal Development
 - a. Review of Existing Goals
 - b. Goal Workshop
- 6. Next Steps
- 7. Adjourn



Thursday, November 14, 2019

Jefferson County Courthouse 311 S. Center Avenue, Rooms 202 and 203 Jefferson, WI

9:00 am or 1:00 pm

Meeting Purpose:

Identify the key themes and goals for the future of Jefferson County.

- 1. Introductions Favorite winter activity?
- 2. Early Public Engagement Summary
 - Steering Committee Role: Refamiliarize yourself with the input received from the survey, regional meetings, and intergovernmental interviews. Identify common trends or repeat elements that should inform the future of Jefferson County. The summary documents can be found here: <u>https://srfconsultinggroup-</u> my.sharepoint.com/:f;/g/personal/sfalkers_srfconsulting_com/EkuB7iTpPOdIsWP_N4 EOkIABt951DIEZI9DSwz2J0D3T5A?e=ZMm1Dk
- 3. Focus Area/Key Themes Discussion
 - **i.** Steering Committee Role: Brainstorm focus areas or key themes that emerged from the early engagement input. Utilize the Key Themes Worksheet provided to record your thoughts and be prepared to share these ideas at the meeting.
- 4. Goal Development
 - a. Review of Existing Goals
 - b. Goal Workshop
 - i. Steering Committee Role: Review the engagement, issues and opportunities, public comment you have received and the existing goals to determine if the current goals are still relevant, if the existing goals should be adjusted or create new goals. The existing goals are provided for your review on the Goals Worksheet.
- 5. Next Steps





Goal and Policy Development

Early Engagement

Early engagement activities were focused on gathering input about the existing conditions within the County. What is going well, where can we improve, and where can we continue to thrive?

Issues and Opportunities

Using the input received throughout the early engagement process, issues and opportunities are identified for the future of Jefferson County. These items should be defined using the input received and should cover, at a minimum, the required Comprehensive Plan and Agricultural Preservation & Land Use Plan elements.

OPEN

The early identification helps to inform the development of goals and the plan analysis. However, these items change adapt and change throughout the process.

Goals and Objectives

The development and/or update of goals and objectives is driven by community feedback. Using both the input received and the focus areas defined for the next 20 years, goals and objectives can be established to guide decision making.

Goals should identify the condition that the county should work to achieve, and goals should be identified for all plan elements. Similar to the Issues and Opportunities, goals will remain in a draft state until the plan is adopted.

Implementation

The goals identify the desired condition in the future of an element. The implementation actions define the steps to help the County achieve those goals. These actions can be short and long term priorities.

Jefferson County Comprehensive Plan and Agricultural Preservation & Land Use Plan Key Themes

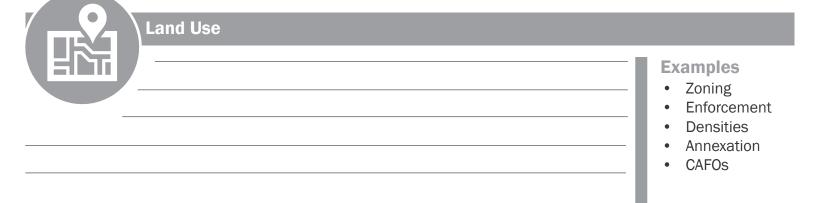
Through our early engagement, we gained input about the issues and opportunities for each plan element. It is now time to put that input to work and define the focus areas/key themes for the elements of each plan. These focus areas can include the maintenance, preservation, enhancement, or change of various elements within Jefferson County. For example, there was positive feedback received about the maintenance and condition of the county highway system. Therefore, a focus area for the transportation element could be the preservation of the highway system. Other examples from the input received are identified in each element below.

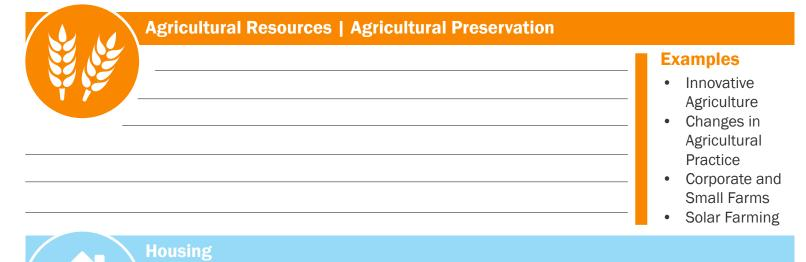
After reviewing the early engagement summary documents, use this worksheet to record your thoughts on potential key themes. We'll use these thoughts to kick off our discussion at the next Steering Committee meeting.

Steering Committee Role:

We need your help defining the Issues and Opportunities for the future of Jefferson County.

Using the results of the early public engagement and your understanding of Jefferson County, brainstorm themes/ topics that should be improved, enhanced, maintained, etc. over the next 20 years.





Examples

- Affordable Housing
- Senior Housing
- Housing Stock

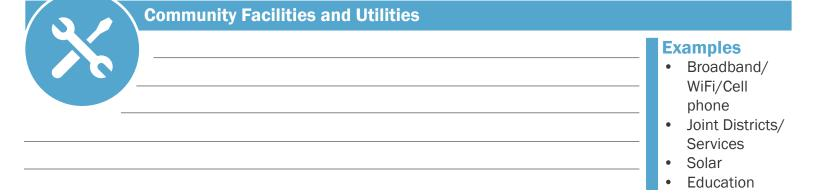
| | Examples• Bike Routes• ATV/UTV• PublicTransportation• Maintenance• AlternativeModes |
|-------------------------------|---|
| Intergovernmental Cooperation | |
| | Examples Shared Services (Fire/ EMS/Police) |

Intergovernmental Agreements Annexation •

•



| Natural and Cultural Resources | |
|--------------------------------|---|
| | Examples Historic Preservation Recreation/ Tourism Water Quality |
| | Water QualityRenewable Energy |



Jefferson County General Survey Response – Detailed Analysis

The full results of the community survey provide a summary of the results from all participants. After reviewing these results, the need for additional analysis was identified to understand trends by geographical area or demographic. The demographic questions asked at the end of the survey provide an opportunity for us to review how residents in one area responded to questions compared to those from another area. The following pages provide a detailed analysis of a few of the survey questions based on either the age of respondent, the region the respondent resides in, or whether the respondent lives in a city/village or town. The following graphs display the response totals for each of the qualifiers.

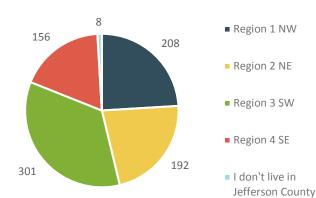
What is your age?

| | # | % |
|------------|-----|-------|
| Under 18 | 2 | 0.2% |
| 18 to 29 | 27 | 2.4% |
| 30 to 39 | 167 | 14.6% |
| 40 to 49 | 213 | 18.6% |
| 50 to 59 | 268 | 23.5% |
| 60 or over | 466 | 40.8% |

0.2%% 40.8% 40.8% 0.2%% 14.6% 0.18-29 0.30-39 18.6% 18.6% 0.00 or over 23.5%

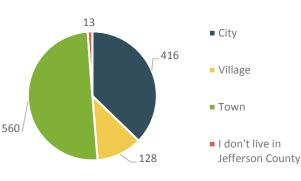
Which Region do you live in?

| | # | % |
|-------------------------------------|-----|-------|
| Region 1 NW | 208 | 24.0% |
| Region 2 NE | 192 | 22.2% |
| Region 3 SW | 301 | 34.8% |
| Region 4 SE | 156 | 18.0% |
| I don't live in Jefferson County | 8 | 0.9% |
| Total | 865 | |
| Did not respond to Question | 264 | |



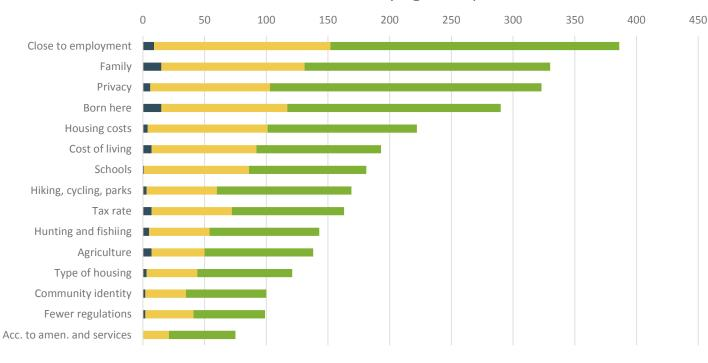
Do you live in a City, Village or Town?

| | # | % |
|-------------------------------------|-------|-------|
| City | 416 | 37.2% |
| Village | 128 | 11.5% |
| Town | 560 | 50.1% |
| I don't live in Jefferson County | 13 | 1.2% |
| Total | 1,117 | |
| Did not respond to Question | 12 | |



Question 1: Why did you choose to live in Jefferson County? (Identify your top three)

| | Age Group | | | | | | | |
|----------------------------------|-----------|-------|------------|-------|-------|-------|--|--|
| Answer Choices | Und | er 30 | r 30 30-50 | | | 50+ | | |
| Close to Employment | 9 | 10.5% | 143 | 13.3% | 234 | 13.2% | | |
| Family | 15 | 17.4% | 116 | 10.8% | 199 | 11.2% | | |
| Privacy and Space | 6 | 7.0% | 97 | 9.0% | 220 | 12.4% | | |
| Born and Raised Here | 15 | 17.4% | 102 | 9.5% | 173 | 9.8% | | |
| Housing Costs | 4 | 4.7% | 97 | 9.0% | 121 | 6.8% | | |
| Cost of Living | 7 | 8.1% | 85 | 7.9% | 101 | 5.7% | | |
| Schools | 1 | 1.2% | 85 | 7.9% | 95 | 5.4% | | |
| Hiking, Cycling, and Parks | 3 | 3.5% | 57 | 5.3% | 109 | 6.1% | | |
| Tax Rate | 7 | 8.1% | 65 | 6.1% | 91 | 5.1% | | |
| Hunting and Fishing | 5 | 5.8% | 49 | 4.6% | 89 | 5.0% | | |
| Agricultural Interests | 7 | 8.1% | 43 | 4.0% | 88 | 5.0% | | |
| Type of Housing | 3 | 3.5% | 41 | 3.8% | 77 | 4.3% | | |
| Community Identity | 2 | 2.3% | 33 | 3.1% | 65 | 3.7% | | |
| Fewer Regulations | 2 | 2.3% | 39 | 3.6% | 58 | 3.3% | | |
| Access to Amenities and Services | 0 | 0.0% | 21 | 2.0% | 54 | 3.0% | | |
| Total | 86 | | 1,073 | | 1,774 | | | |



Question 1 Results by Age Group

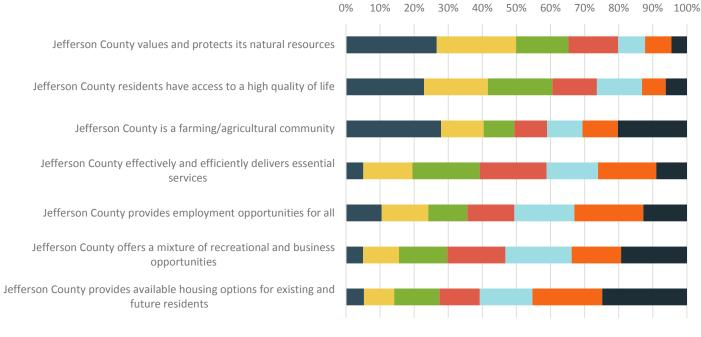
■ Under 30 ■ 30-50 ■ 50+

Question 6: Please rank the following characteristics that you hope best reflect Jefferson County in 20 years (1 as most important):

The following pages analyze the responses to each of the statements provided in Question 6. The table and graph on this page provide a summary of all response received. The following pages provide a detailed review of the responses for each statement by geographical area. The "urban" responses include responses from those that indicated they live in a city or village, while "rural" represents those that indicated they live in a town.

| All responses | Most important | | | | | | Least important |
|---|-------------------|-----|-----|-----|-----|-----|--------------------|
| | 1 | 2 | 3 | 4 | 5 | 6 | 7 |
| Jefferson County values and protects its natural resources | 27% | 23% | 15% | 15% | 8% | 8% | 5% |
| Jefferson County residents have access to a high quality of life | 23% | 19% | 19% | 13% | 13% | 7% | 6% |
| Jefferson County is a farming/agricultural community | 28% | 12% | 9% | 10% | 10% | 10% | 20% |
| Jefferson County effectively and efficiently delivers essential services | 5% | 14% | 20% | 20% | 15% | 17% | 9% |
| Jefferson County provides employment opportunities for all | 10% | 14% | 11% | 14% | 18% | 20% | 13% |
| Jefferson County offers a mixture of recreational and business opportunities | 5% | 11% | 14% | 17% | 19% | 14% | 19% |
| Jefferson County provides available housing options for existing and future residents | 5% | 9% | 13% | 12% | 15% | 20% | 25% |

All responses to Question 6



■ Most Important ■ 2 ■ 3 ■ 4 ■ 5 ■ 6 ■ Least important

| Jefferson County is a farming/agricultural community | Most important | 2 | 3 | 4 | 5 | 6 | Least important |
|--|-------------------|-----|-----|-----|-----|-----|--------------------|
| Region 1 | 21% | 9% | 11% | 13% | 13% | 8% | 24% |
| Region 2 | 35% | 10% | 11% | 10% | 12% | 8% | 14% |
| Region 3 | 17% | 14% | 8% | 10% | 11% | 12% | 28% |
| Region 4 | 38% | 14% | 7% | 9% | 6% | 10% | 15% |
| Urban | 18% | 11% | 9% | 11% | 13% | 11% | 26% |
| Rural | 36% | 13% | 10% | 10% | 10% | 9% | 13% |

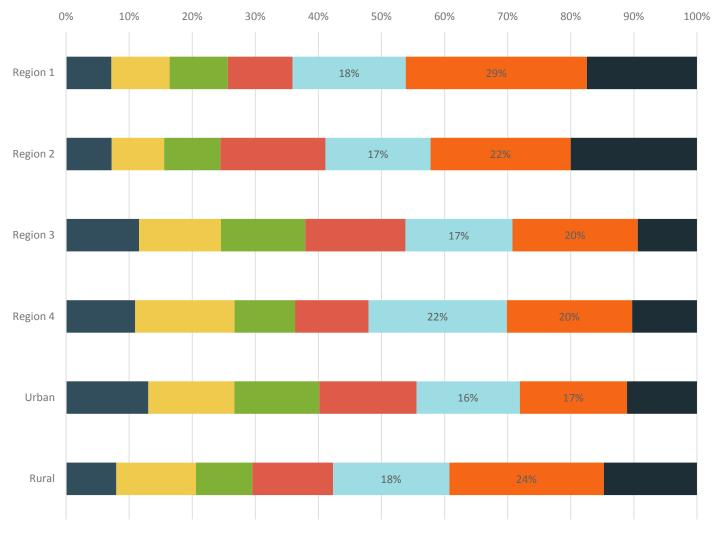
0% 10% 20% 30% 40% 50% 60% 70% 80% 90% 100% Region 1 21% Region 2 35% Region 3 17% Region 4 38% Urban 18% 36% Rural

Jefferson County is a farming/agricultural community

■ Most Important ■ 2 ■ 3 ■ 4 ■ 5 ■ 6 ■ Least important

| Jefferson County provides employment opportunities for all | Most important | 2 | 3 | 4 | 5 | 6 | Least important |
|---|-------------------|-----|-----|-----|-----|-----|--------------------|
| Region 1 | 7% | 9% | 9% | 10% | 18% | 29% | 17% |
| Region 2 | 7% | 8% | 9% | 17% | 17% | 22% | 20% |
| Region 3 | 12% | 13% | 13% | 16% | 17% | 20% | 9% |
| Region 4 | 11% | 16% | 10% | 12% | 22% | 20% | 10% |
| Cities and Villages | 13% | 14% | 13% | 15% | 16% | 17% | 11% |
| Towns | 8% | 13% | 9% | 13% | 18% | 24% | 15% |

Jefferson County provides employment opportunities for all



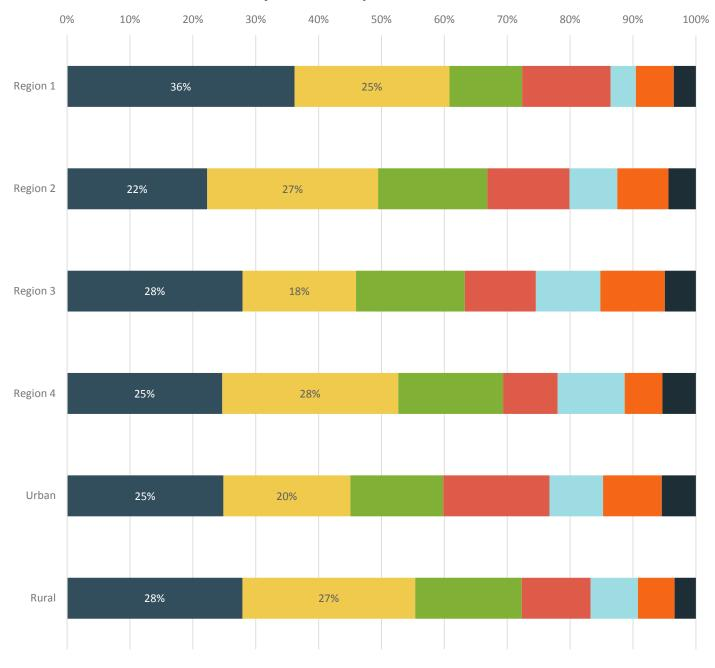
| Jefferson County provides available housing options for existing and future residents | Most important | 2 | 3 | 4 | 5 | 6 | Least important |
|---|-------------------|-----|-----|-----|-----|-----|--------------------|
| Region 1 | 4% | 7% | 12% | 11% | 17% | 21% | 28% |
| Region 2 | 3% | 8% | 9% | 12% | 12% | 26% | 30% |
| Region 3 | 4% | 8% | 13% | 12% | 19% | 20% | 24% |
| Region 4 | 4% | 10% | 8% | 14% | 12% | 22% | 30% |
| Urban | 6% | 10% | 15% | 12% | 17% | 19% | 21% |
| Rural | 5% | 8% | 10% | 11% | 14% | 22% | 30% |

Jefferson County provides available housing options for existing and future residents



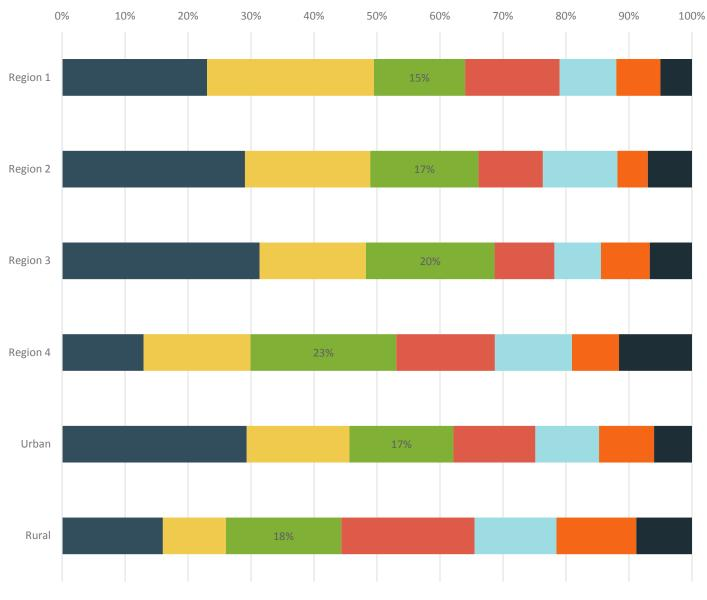
| Jefferson County values and protects its natural resources | Most important | 2 | 3 | 4 | 5 | 6 | Least important |
|--|-------------------|-----|-----|-----|-----|-----|--------------------|
| Region 1 | 36% | 25% | 12% | 14% | 4% | 6% | 4% |
| Region 2 | 22% | 27% | 17% | 13% | 8% | 8% | 4% |
| Region 3 | 28% | 18% | 17% | 11% | 10% | 10% | 5% |
| Region 4 | 25% | 28% | 17% | 9% | 11% | 6% | 5% |
| Urban | 25% | 20% | 15% | 17% | 9% | 9% | 5% |
| Rural | 28% | 27% | 17% | 11% | 8% | 6% | 3% |

Jefferson County values and protects its natural resources



| Jefferson County residents have access to a high quality of life | Most important | 2 | 3 | 4 | 5 | 6 | Least important |
|--|-------------------|-----|-----|-----|-----|-----|--------------------|
| Region 1 | 23% | 27% | 15% | 15% | 9% | 7% | 5% |
| Region 2 | 29% | 20% | 17% | 10% | 12% | 5% | 7% |
| Region 3 | 31% | 17% | 20% | 10% | 7% | 8% | 7% |
| Region 4 | 13% | 17% | 23% | 16% | 12% | 7% | 12% |
| Urban | 29% | 16% | 17% | 13% | 10% | 9% | 6% |
| Rural | 16% | 10% | 18% | 21% | 13% | 13% | 9% |

Jefferson County residents have access to a high quality of life



| Jefferson County effectively and efficiently delivers essential services | Most important | 2 | 3 | 4 | 5 | 6 | Least important |
|--|-------------------|-----|-----|-----|-----|-----|--------------------|
| Region 1 | 4% | 19% | 26% | 18% | 15% | 13% | 7% |
| Region 2 | 4% | 15% | 23% | 17% | 16% | 11% | 14% |
| Region 3 | 7% | 15% | 17% | 25% | 15% | 13% | 8% |
| Region 4 | 6% | 12% | 21% | 22% | 16% | 16% | 8% |
| Urban | 6% | 18% | 18% | 15% | 15% | 18% | 9% |
| Rural | 5% | 11% | 21% | 24% | 15% | 14% | 10% |

Jefferson County effectively and efficiently delivers essential services



| Jefferson County offers a mixture of recreational and business opportunities | Most important | 2 | 3 | 4 | 5 | 6 | Least important |
|--|-------------------|-----|-----|-----|-----|-----|--------------------|
| Region 1 | 7% | 7% | 18% | 18% | 23% | 13% | 13% |
| Region 2 | 3% | 13% | 15% | 20% | 23% | 16% | 10% |
| Region 3 | 4% | 16% | 12% | 16% | 19% | 16% | 16% |
| Region 4 | 4% | 5% | 16% | 19% | 22% | 17% | 17% |
| Urban | 5% | 12% | 15% | 16% | 19% | 14% | 19% |
| Rural | 4% | 9% | 14% | 18% | 20% | 16% | 19% |

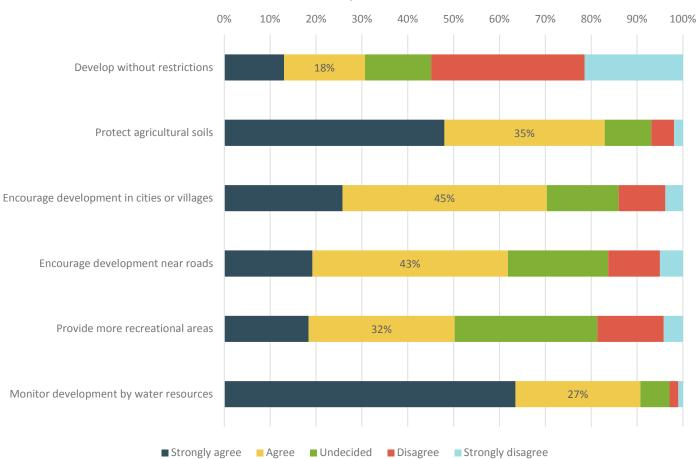
Jefferson County offers a mixture of recreational and business opportunities



Question 10: What are your thoughts on growth and development within Jefferson County?

Similar to Question 6, an analysis was completed to compare the results of each topic by geographic area.

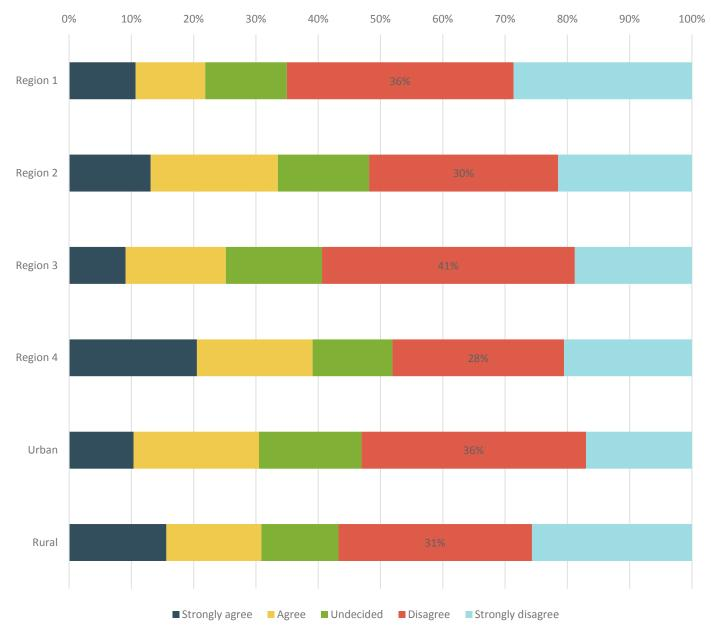
| All responses | Strongly agree | Agree | Undecided | Disagree | Strongly disagree |
|---|-------------------|-------|-----------|----------|----------------------|
| Property owners should be free to develop land without many restrictions | 13% | 18% | 14% | 34% | 21% |
| Areas with prime agricultural soils should be protected from encroaching incompatible development | 48% | 35% | 10% | 5% | 2% |
| Development should be encouraged in or near cities or villages in Jefferson County | 26% | 45% | 16% | 10% | 4% |
| Development should be encouraged near major roads/intersections | 19% | 43% | 22% | 11% | 5% |
| We need more recreational areas to meet demand in the county | 18% | 32% | 31% | 14% | 4% |
| Development in close proximity to water resources should be closely monitored | 63% | 27% | 6% | 2% | 1% |



All responses

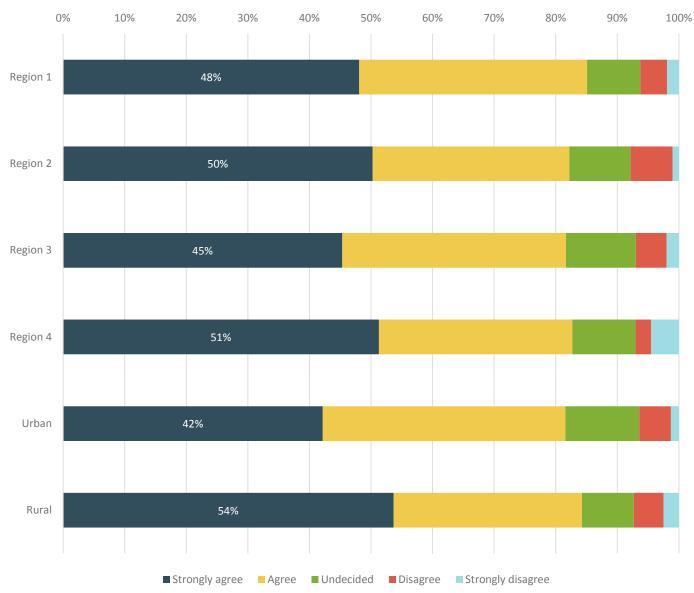
| Property owners should be free to develop land without many restrictions | Strongly agree | Agree | Undecided | Disagree | Strongly disagree |
|--|-------------------|-------|-----------|----------|----------------------|
| Region 1 | 11% | 11% | 13% | 36% | 29% |
| Region 2 | 13% | 20% | 15% | 30% | 21% |
| Region 3 | 9% | 16% | 15% | 41% | 19% |
| Region 4 | 21% | 19% | 13% | 28% | 21% |
| Urban | 10% | 20% | 16% | 36% | 17% |
| Rural | 16% | 15% | 12% | 31% | 26% |

Property owners should be free to develop land without many restrictions



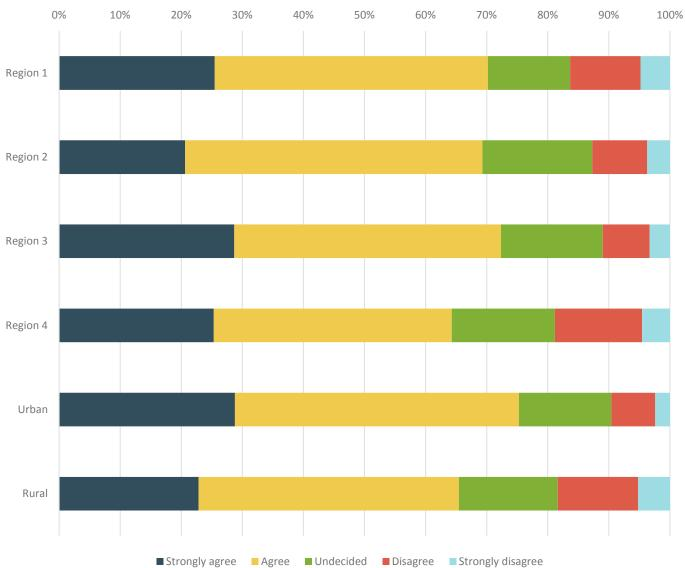
| Areas with prime agricultural soils should be protected from encroaching incompatible development | Strongly agree | Agree | Undecided | Disagree | Strongly disagree |
|---|-------------------|-------|-----------|----------|----------------------|
| Region 1 | 48% | 37% | 9% | 4% | 2% |
| Region 2 | 50% | 32% | 10% | 7% | 1% |
| Region 3 | 45% | 36% | 11% | 5% | 2% |
| Region 4 | 51% | 31% | 10% | 3% | 4% |
| Urban | 42% | 39% | 12% | 5% | 1% |
| Rural | 54% | 31% | 8% | 5% | 3% |

Areas with prime agricultural soils should be protected from encroaching incompatible development



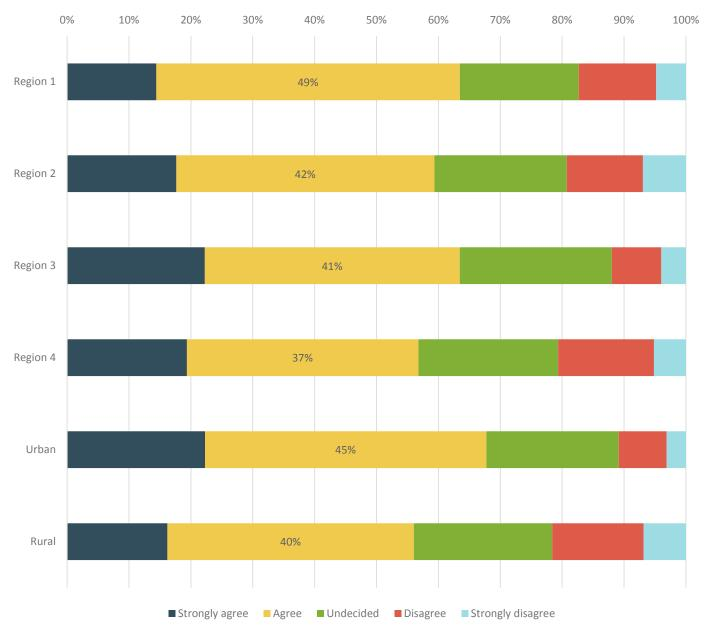
| Development should be encouraged in or near cities or villages in Jefferson County | Strongly agree | Agree | Undecided | Disagree | Strongly disagree |
|--|-------------------|-------|-----------|----------|----------------------|
| Region 1 | 25% | 45% | 13% | 12% | 5% |
| Region 2 | 21% | 49% | 18% | 9% | 4% |
| Region 3 | 29% | 44% | 17% | 8% | 3% |
| Region 4 | 25% | 39% | 17% | 14% | 5% |
| Urban | 29% | 46% | 15% | 7% | 2% |
| Rural | 23% | 43% | 16% | 13% | 5% |

Development should be encouraged in or near cities or villages in Jefferson County



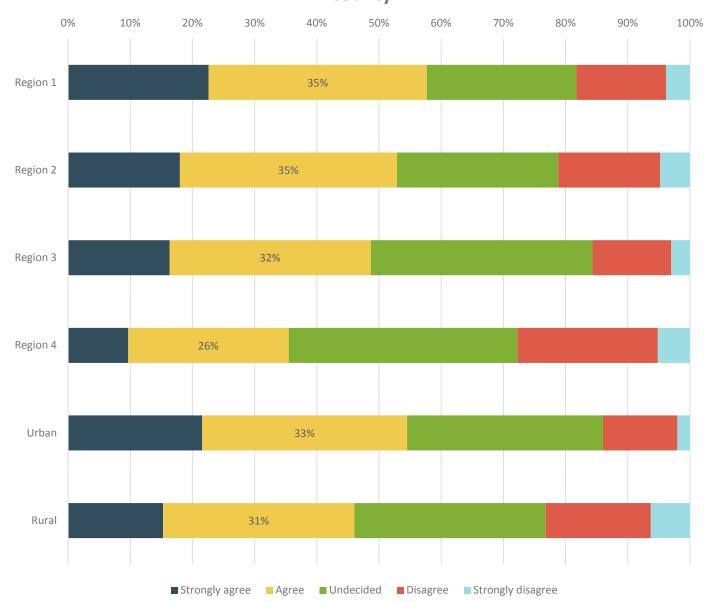
| Development should be encouraged near major roads/intersections | Strongly agree | Agree | Undecided | Disagree | Strongly disagree |
|---|-------------------|-------|-----------|----------|----------------------|
| Region 1 | 14% | 49% | 19% | 13% | 5% |
| Region 2 | 18% | 42% | 21% | 12% | 7% |
| Region 3 | 22% | 41% | 25% | 8% | 4% |
| Region 4 | 19% | 37% | 23% | 15% | 5% |
| Urban | 22% | 45% | 21% | 8% | 3% |
| Rural | 16% | 40% | 22% | 15% | 7% |

Development should be encouraged near major roads/intersections



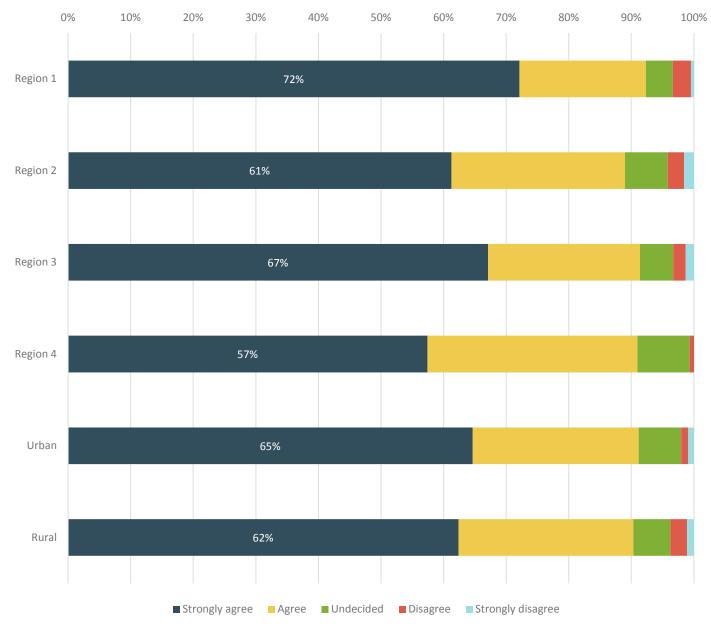
| We need more recreational areas to meet demand in the county | Strongly agree | Agree | Undecided | Disagree | Strongly disagree |
|--|-------------------|-------|-----------|----------|----------------------|
| Region 1 | 23% | 35% | 24% | 14% | 4% |
| Region 2 | 18% | 35% | 26% | 16% | 5% |
| Region 3 | 16% | 32% | 36% | 13% | 3% |
| Region 4 | 10% | 26% | 37% | 23% | 5% |
| Urban | 22% | 33% | 31% | 12% | 2% |
| Rural | 15% | 31% | 31% | 17% | 6% |

We need more recreational areas to meet demand in the county



| Development in close proximity to water resources should be closely monitored | Strongly agree | Agree | Undecided | Disagree | Strongly disagree |
|---|-------------------|-------|-----------|----------|----------------------|
| Region 1 | 72% | 20% | 4% | 3% | 0% |
| Region 2 | 61% | 28% | 7% | 3% | 2% |
| Region 3 | 67% | 24% | 5% | 2% | 1% |
| Region 4 | 57% | 34% | 8% | 1% | 0% |
| Urban | 65% | 27% | 7% | 1% | 1% |
| Rural | 62% | 28% | 6% | 3% | 1% |

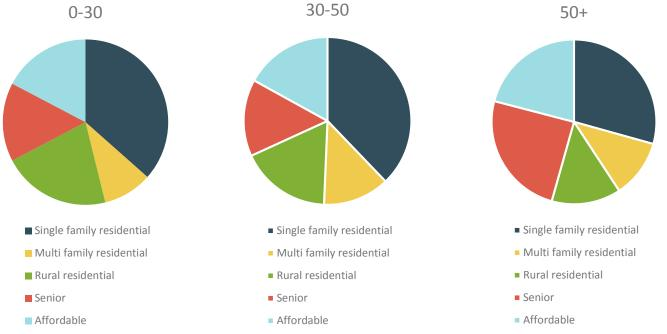
Development in close proximity to water resources should be closely monitored



Question 11: What types of residential development/growth would you like to see in the county to support changes in the population?

| Age | 0-3 | 30 | 30-50 | | 50 | + |
|---------------------------|-----|-------|-------|-------|-------|-------|
| Single family residential | 19 | 36.5% | 283 | 37.8% | 500 | 29.3% |
| Multi-family residential | 5 | 9.6% | 96 | 12.8% | 195 | 11.4% |
| Rural residential | 11 | 21.2% | 131 | 17.5% | 232 | 13.6% |
| Senior | 8 | 15.4% | 111 | 14.8% | 421 | 24.7% |
| Affordable | 9 | 17.3% | 127 | 17.0% | 357 | 20.9% |
| TOTAL | 52 | | 748 | | 1,705 | |

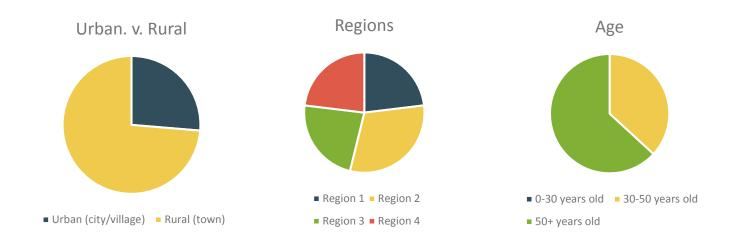
0-30



Question 11 – Other responses

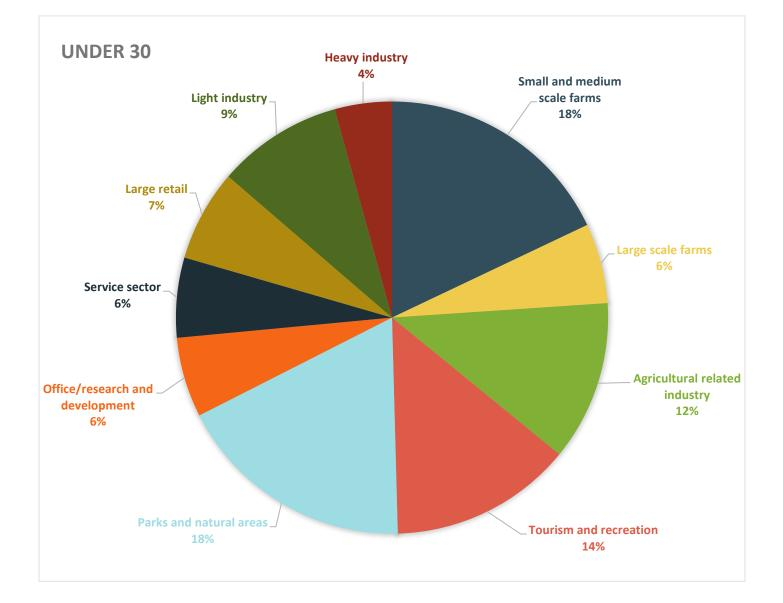
Question 11 also include an "other response" where the public could provide additional detail about the types of development they believe is needed. Within the responses, 20 individuals responded that no growth was desired. These responses have been reviewed by geographic area and age groups.

| Indicted desires for no growth | Total Responses |
|--------------------------------|-----------------|
| Total responses | 20 |
| Urban (city/village) | 5 |
| Rural (town) | 14 |
| Region 1 | 3 |
| Region 2 | 4 |
| Region 3 | 3 |
| Region 4 | 3 |
| 0-30 years | 0 |
| 30-50 years | 7 |
| 50+ years | 12 |

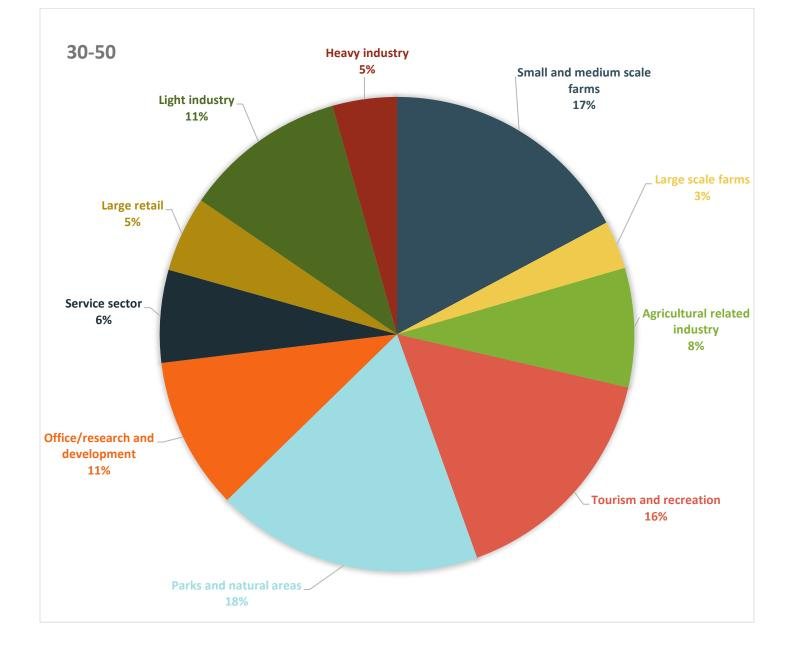


Question 12: What types of economic development/growth would you like to see in the county to support changes in the population and support Jefferson County's economy?

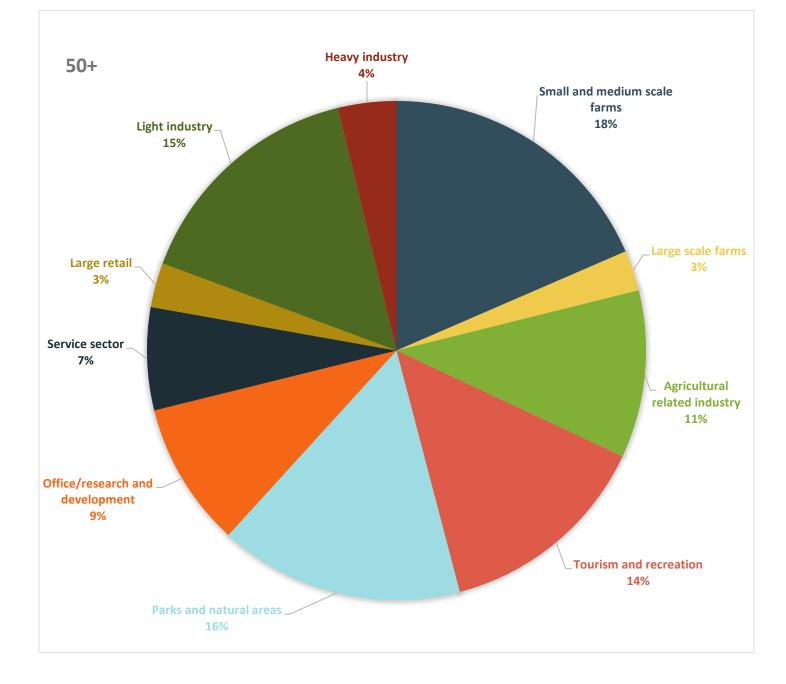
| Under 30 | |
|---------------------------------|----|
| Small and medium scale farms | 21 |
| Large scale farms | 7 |
| Agricultural related industry | 14 |
| Tourism and recreation | 16 |
| Parks and natural areas | 21 |
| Office/research and development | 7 |
| Service sector | 7 |
| Large retail | 8 |
| Light industry | 11 |
| Heavy industry | 5 |



| 30-50 | |
|---------------------------------|-----|
| Small and medium scale farms | 267 |
| Large scale farms | 51 |
| Agricultural related industry | 126 |
| Tourism and recreation | 247 |
| Parks and natural areas | 282 |
| Office/research and development | 161 |
| Service sector | 98 |
| Large retail | 80 |
| Light industry | 172 |
| Heavy industry | 68 |



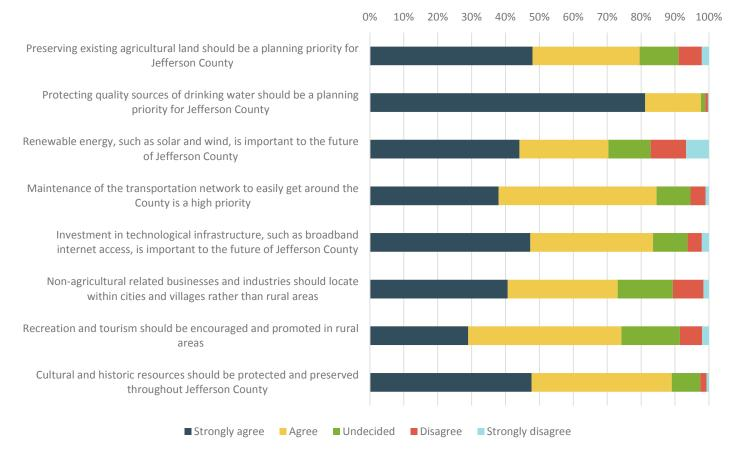
| 50+ | |
|---------------------------------|-----|
| Small and medium scale farms | 564 |
| Large scale farms | 80 |
| Agricultural related industry | 331 |
| Tourism and recreation | 425 |
| Parks and natural areas | 483 |
| Office/research and development | 286 |
| Service sector | 203 |
| Large retail | 88 |
| Light industry | 474 |
| Heavy industry | 115 |



Question 15: Please rate the following statements:

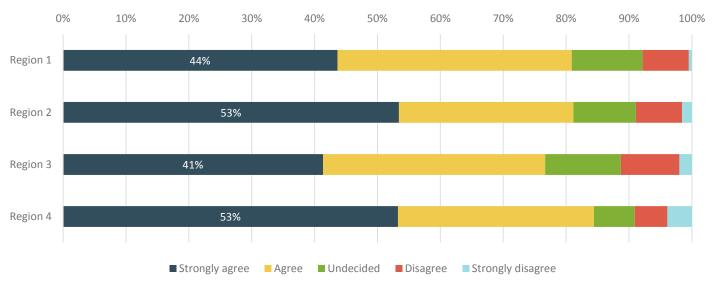
| All responses | Strongly agree | Agree | Undecided | Disagree | Strongly disagree |
|---|-------------------|-------|-----------|----------|----------------------|
| Preserving existing agricultural land should be a planning priority for Jefferson County | 48% | 32% | 11% | 7% | 2% |
| Protecting quality sources of drinking water should be a planning priority for Jefferson County | 81% | 16% | 1% | 1% | 0% |
| Renewable energy, such as solar and wind, is important to the future of Jefferson County | 44% | 26% | 12% | 10% | 7% |
| Maintenance of the transportation network to easily get around the County is a high priority | 38% | 47% | 10% | 4% | 1% |
| Investment in technological infrastructure, such as broadband internet access, is important to the future of Jefferson County | 47% | 36% | 10% | 4% | 2% |
| Non-agricultural related businesses and industries should locate within cities and villages rather than rural areas | 41% | 32% | 16% | 9% | 2% |
| Recreation and tourism should be encouraged and promoted in rural areas | 29% | 45% | 17% | 7% | 2% |
| Cultural and historic resources should be protected and preserved throughout Jefferson County | 48% | 41% | 8% | 2% | 1% |

All responses



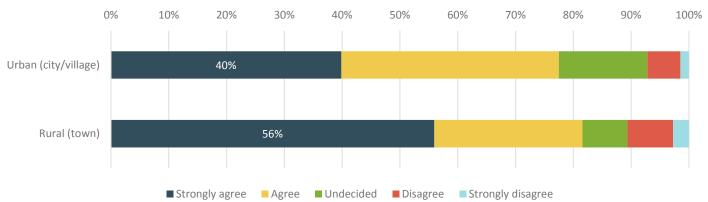
| Preserving existing agricultural land should be a planning priority for Jefferson County | Strongly agree | Agree | Undecided Disagree | | Strongly disagree |
|--|-------------------|-------|--------------------|----|----------------------|
| Region 1 | 44% | 37% | 11% | 7% | 0% |
| Region 2 | 53% | 28% | 10% | 7% | 2% |
| Region 3 | 41% | 35% | 12% | 9% | 2% |
| Region 4 | 53% | 31% | 6% | 5% | 4% |

Preserving existing agricultural land should be a planning priority for Jefferson County



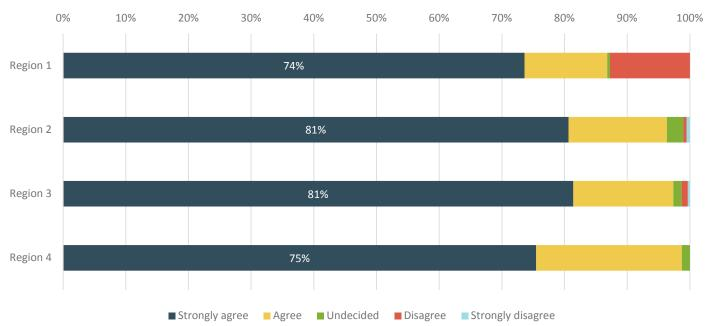
| Preserving existing agricultural land should be a planning priority for Jefferson County | Strongly agree | Agree | Undecided | Disagree | Strongly disagree |
|--|----------------|-------|-----------|----------|----------------------|
| Urban (city/village) | 40% | 38% | 15% | 6% | 1% |
| Rural (town) | 56% | 26% | 8% | 8% | 3% |





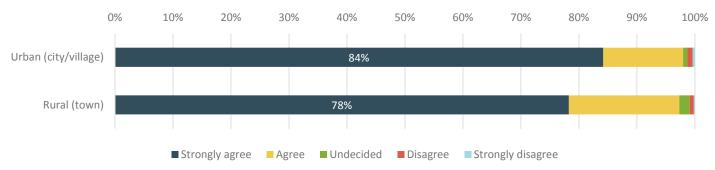
| Protecting quality sources of drinking water should be a planning priority for Jefferson County | Strongly agree | Agree | Undecided | Disagree | Strongly disagree |
|---|-------------------|-------|-----------|----------|----------------------|
| Region 1 | 74% | 13% | 0% | 13% | 0% |
| Region 2 | 81% | 16% | 3% | 1% | 1% |
| Region 3 | 81% | 16% | 1% | 1% | 0% |
| Region 4 | 75% | 23% | 1% | 0% | 0% |

Protecting quality sources of drinking water should be a planning priority for Jefferson County



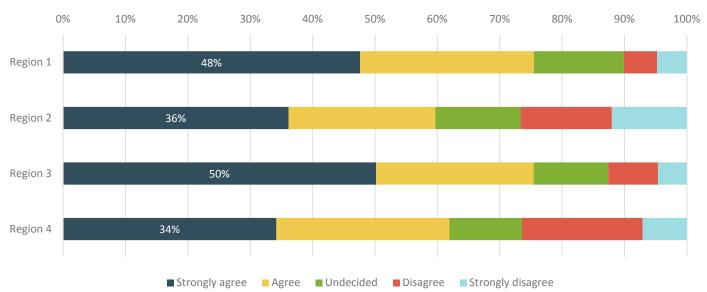
| Protecting quality sources of drinking water should be a planning priority for Jefferson County | Strongly agree | Agree | Undecided | Disagree | Strongly disagree |
|---|-------------------|-------|-----------|----------|----------------------|
| Urban (city/village) | 84% | 14% | 1% | 1% | 0% |
| Rural (town) | 78% | 19% | 2% | 1% | 0% |

Protecting quality sources of drinking water should be a planning priority for Jefferson County

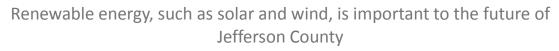


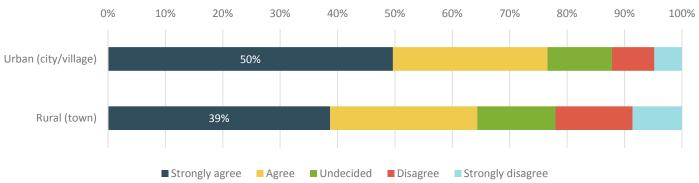
| Renewable energy, such as solar and wind, is important to the future of Jefferson County | Strongly agree | Agree | Undecided | Disagree | Strongly disagree |
|--|-------------------|-------|-----------|----------|----------------------|
| Region 1 | 48% | 28% | 14% | 5% | 5% |
| Region 2 | 36% | 24% | 14% | 15% | 12% |
| Region 3 | 50% | 25% | 12% | 8% | 5% |
| Region 4 | 34% | 28% | 12% | 19% | 7% |

Renewable energy, such as solar and wind, is important to the future of Jefferson County



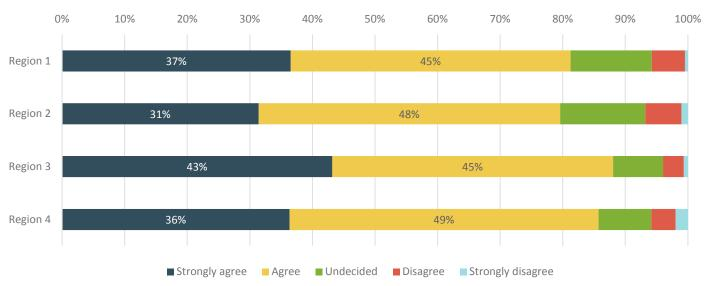
| Renewable energy, such as solar and wind, is important to the future of Jefferson County | Strongly agree | Agree | Undecided | Disagree | Strongly disagree |
|--|-------------------|-------|-----------|----------|----------------------|
| Urban (city/village) | 50% | 27% | 11% | 7% | 5% |
| Rural (town) | 39% | 26% | 14% | 13% | 9% |





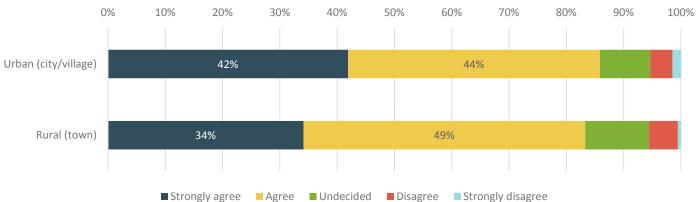
| Maintenance of the transportation network to easily get around the County is a high priority | Strongly agree | Agree | Undecided | Disagree | Strongly disagree |
|--|-------------------|-------|-----------|----------|----------------------|
| Region 1 | 37% | 45% | 13% | 5% | 0% |
| Region 2 | 31% | 48% | 14% | 6% | 1% |
| Region 3 | 43% | 45% | 8% | 3% | 1% |
| Region 4 | 36% | 49% | 8% | 4% | 2% |

Maintenance of the transportation network to easily get around the County is a high priority



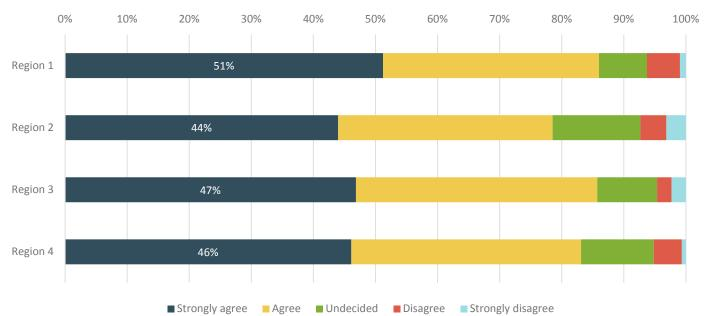
| Maintenance of the transportation network to easily get around the County is a high priority | Strongly agree | Agree | Undecided | Disagree | Strongly disagree |
|--|-------------------|-------|-----------|----------|----------------------|
| Urban (city/village) | 42% | 44% | 9% | 4% | 1% |
| Rural (town) | 34% | 49% | 11% | 5% | 1% |





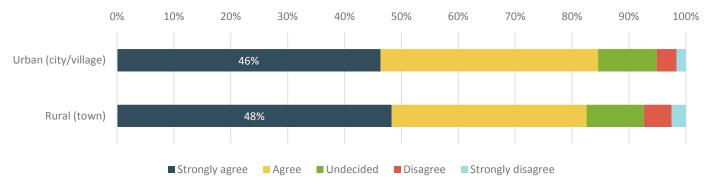
| Investment in technological infrastructure, such as broadband internet access, is important to the future of Jefferson County | Strongly agree | Agree | Undecided | Disagree | Strongly disagree |
|---|-------------------|-------|-----------|----------|----------------------|
| Region 1 | 51% | 35% | 8% | 5% | 1% |
| Region 2 | 44% | 35% | 14% | 4% | 3% |
| Region 3 | 47% | 39% | 10% | 2% | 2% |
| Region 4 | 46% | 37% | 12% | 5% | 1% |

Investment in technological infrastructure, such as broadband internet access, is important to the future of Jefferson County



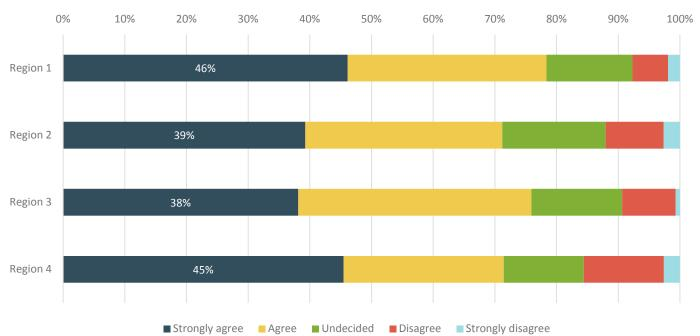
| Investment in technological infrastructure, such as broadband internet access, is important to the future of Jefferson County | Strongly agree | Agree | Undecided | Disagree | Strongly disagree |
|---|-------------------|-------|-----------|----------|----------------------|
| Urban (city/village) | 46% | 38% | 10% | 3% | 2% |
| Rural (town) | 48% | 34% | 10% | 5% | 3% |

Investment in technological infrastructure, such as broadband internet access, is important to the future of Jefferson County



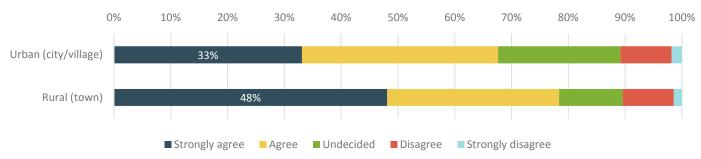
| Non-agricultural related businesses and industries should locate within cities and villages rather than rural areas | Strongly agree | Agree | Undecided | Disagree | Strongly disagree |
|---|-------------------|-------|-----------|----------|----------------------|
| Region 1 | 46% | 32% | 14% | 6% | 2% |
| Region 2 | 39% | 32% | 17% | 9% | 3% |
| Region 3 | 38% | 38% | 15% | 9% | 1% |
| Region 4 | 45% | 26% | 13% | 13% | 3% |

Non-agricultural related businesses and industries should locate within cities and villages rather than rural areas

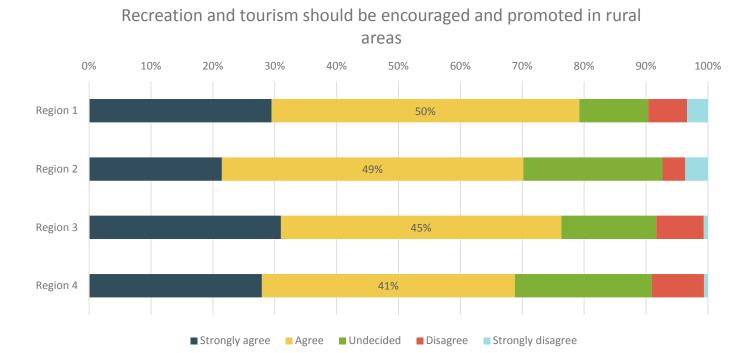


| Non-agricultural related businesses and industries should locate within cities and villages rather than rural areas | Strongly agree | Agree | Undecided | Disagree | Strongly disagree |
|---|-------------------|-------|-----------|----------|----------------------|
| Urban (city/village) | 33% | 35% | 22% | 9% | 2% |
| Rural (town) | 48% | 30% | 11% | 9% | 1% |

Non-agricultural related businesses and industries should locate within cities and villages rather than rural areas



| Recreation and tourism should be encouraged and promoted in rural areas | Strongly agree | Agree | Undecided | Disagree | Strongly disagree |
|---|----------------|-------|-----------|----------|----------------------|
| Region 1 | 29% | 50% | 11% | 6% | 3% |
| Region 2 | 21% | 49% | 23% | 4% | 4% |
| Region 3 | 31% | 45% | 15% | 8% | 1% |
| Region 4 | 28% | 41% | 22% | 8% | 1% |



| Recreation and tourism should be encouraged and promoted in rural areas | Strongly agree | Agree | Undecided | Disagree | Strongly disagree |
|---|----------------|-------|-----------|----------|----------------------|
| Urban (city/village) | 30% | 46% | 16% | 6% | 1% |
| Rural (town) | 28% | 44% | 19% | 7% | 3% |

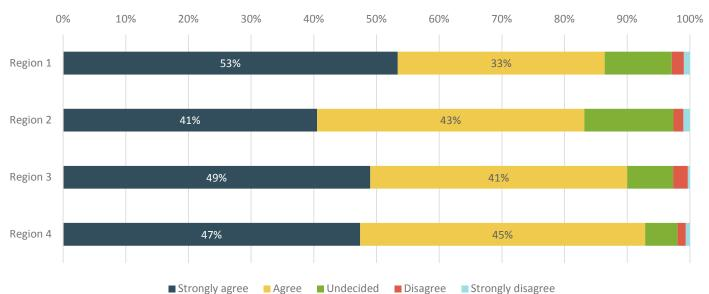
Recreation and tourism should be encouraged and promoted in rural



areas

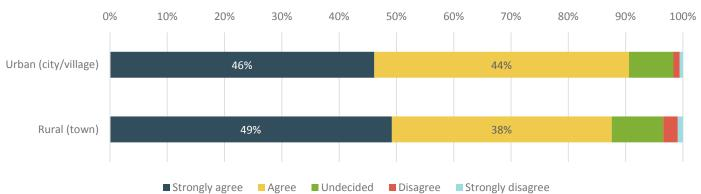
| Cultural and historic resources should be protected and reserved throughout Jefferson County | Strongly agree | Agree | Undecided | Disagree | Strongly disagree |
|--|-------------------|-------|-----------|----------|----------------------|
| Region 1 | 53% | 33% | 11% | 2% | 1% |
| Region 2 | 41% | 43% | 14% | 2% | 1% |
| Region 3 | 49% | 41% | 7% | 2% | 0% |
| Region 4 | 47% | 45% | 5% | 1% | 1% |

Cultural and historic resources should be protected and reserved throughout Jefferson County



| Cultural and historic resources should be protected and preserved throughout Jefferson County | Strongly agree | Agree | Undecided | Disagree | Strongly disagree |
|---|-------------------|-------|-----------|----------|----------------------|
| Urban (city/village) | 46% | 44% | 8% | 1% | 1% |
| Rural (town) | 49% | 38% | 9% | 3% | 1% |

Cultural and historic resources should be protected and reserved throughout Jefferson County



Jefferson County Comprehensive Plan and Agricultural Preservation & Land Use Plan Goals

Goals are statements that identify a desired condition or direction for the future of the County. These goal statements should be referred to on a regular basis to guide the decision making process. The goals will also influence the implementation actions defined within the plans.

The existing Comprehensive Plan and Agricultural Preservation & Land Use Plan identify goals that the County currently uses as guidance. These goals should be reviewed and analyzed for future use. **Do these goals still apply today, are modifications required to bring the goal to today's conditions, or does the goal no longer represent the County's desires?** **Steering Committee Role:** We need your help defining the County's goals for the next 20 years.

Review the engagement, issues and opportunities, public comment you have received and the existing goals to determine if the current goals are still relevant, if the existing goals should be adjusted or create new goals.

Existing Overall Vision for the Future

A fundamental purpose of the Agricultural Preservation and Land Use Plan is to guide and manage growth and development in a manner that will preserve the rural character; protect the agricultural base and natural resources of the countryside; and contribute to the high quality of life and prosperity of the communities. The Plan also recognizes the importance of fairness toward individual property owners and individual units of government.

Existing Goal Statements

General:

- 1. Preserve the "rural character" and aesthetic quality of Jefferson County.
- 2. Coordinate growth and development planning between towns and incorporated municipalities.
- 3. Provide equity and fairness to owners of land with comparable resource and location characteristics.

Agricultural Preservation:

- 4. Minimize nonagricultural development on prime agricultural soils.
- 5. Maintain the integrity of agricultural districts allowing for accepted agricultural practices.

Environmental Protection:

- 6. Protect and preserve the environmental corridor system, consisting of wetlands, floodplains, upland woods, and steeply sloped glacial features.
- 7. Protect groundwater and surface water quality.
- 8. Discourage development in areas that possess valuable natural resource characteristics and wildlife habitats. **Housing and Development:**
- 9. Design and locate housing in rural areas in a manner that minimizes adverse impacts on agricultural and maintains rural character in Jefferson County.
- 10. Encourage higher-density residential development in areas where public utilities will be available.
- 11. Encourage nonagricultural-related businesses and industries to locate in areas where public utilities will be available.

Regional Food Distribution Networks:

- 12.Support established and new food distribution systems to access nearby urban area markets including Chicago and Milwaukee.
- 13. Expand local leadership in identifying and establishing local food markets, local business collaborations, and a local Jefferson County brand/logo.

Updated Goals

Considering the public input received, your review of the existing goals, and your thoughts on plan focus areas, identify some potential goal areas or desired conditions for each of the plan elements.

For example, a goal for transportation may be the preservation of the existing highway system and collaboration with local jurisdictions for a connected transportation system.

We'll share thoughts on the new goals during our next steering committee meeting.

| Plan Element | Goal Topic/Desired Condition |
|---------------------|------------------------------|
| | |
| | |
| | |
| | |
| | |
| | |
| | |
| | |
| | |
| | |
| | |
| | |
| | |
| | |
| | |
| | |
| | |
| | |
| | |
| | |
| | |